

BD LSR II Flow Cytometer

Flexible • Expandable • Powerfull


BD Biosciences

Clontech Discovery Labware Immunocytometry Systems Pharmingen



The BD™ LSR II flow cytometer is the most flexible yet powerful benchtop analyzer available. Free up your high-performance cell sorter by moving non-sorting applications that require a UV or Krypton laser to the BD LSR II.

Innovative technology in the BD LSR II optics and digital electronics have created a more sensitive flow cytometer that yields more information from each sample.





Flexibility Begins with Four Fixed-Aligned Lasers

The BD LSR II flow cytometer is fully configurable with one to four fixed-aligned, air-cooled lasers. By distributing a large number of fluorochromes over four lasers, you reduce spectral overlap and improve sensitivity. Fixed alignment provides consistent and stable day-to-day performance. The three new solid state lasers available on the BD LSR II flow cytometer—the Coherent® Sapphire™, Coherent VioFlame™ PLUS, and Lightwave Xcyte™—consume less power, produce less heat, and have a lower total cost over the life of the laser compared to gas-filled lasers.

The solid state Coherent Sapphire blue laser (20 mW @ 488 nm) produces no plasma glow, therefore signal-to-noise ratios are improved in 488 nm–excited fluorochromes.

The Coherent VioFlame PLUS violet laser (25 mW @ 405 nm) excites Cascade Blue®, Pacific Blue™, and Alexa Fluor® 405 dyes, once used only with expensive Krypton lasers. In addition, four-color fluorescent protein experiments are easily performed using BD Clontech Living Colors™ fluorochromes GFP, YFP, dsRed, and CFP with this laser.

The BD LSR II is the first commercially available flow cytometer to use a solid state UV laser. No special power or cooling requirements are needed, eliminating expensive room renovation costs. The Lightwave Xcyte laser (20 mW @ 355 nm) has outstanding performance on UV dyes such as DAPI, Hoechst, and Indo-1. UV DNA dyes, calcium flux, and stem cell side population experiments used to be run only on complex cell sorters. Now, with the benchtop BD LSR II flow cytometer, they are routine experiments.

With the addition of the HeNe laser (18 mW @ 633 nm), APC and APC-Cy7 dyes can be detected. The optical system also allows the simultaneous detection of Alexa Fluor 700 conjugates with APC and APC-Cy7.

Multiple laser, detector, and fluorochrome options make the BD LSR II flow cytometer system the most versatile benchtop analyzer on the market today.




Figure A

Data shows stem cell side population analysis on the BD LSR II flow cytometer. Bone marrow cells from a C57/black 6 mouse were stained with Hoechst 33342 (355 nm excited) and 7AAD, a live/dead discriminator (488 nm excited). The side population (plot d) was gated on the singlets (plot b) and live cells (plot c). Sample and preparation courtesy of Richard Konz and Steve Beniot, Wyeth Research.

Revolutionary new optics collects more light

The collection optics on the BD LSR II flow cytometer includes patented octagon and trigon optical arrays. The optical arrays increase the sensitivity and flexibility of the BD LSR II flow cytometer, yielding more information from each sample.

Light from four spatially separated laser beam spots is delivered by fiber optics to octagon and trigon detector arrays. The 488-nm octagon array is capable of collecting up to seven colors plus side scatter (SSC). The 633-nm, 405-nm and 355-nm trigon arrays can each detect up to three fluorescent colors. The concept behind the optical arrays is that reflectance of light is more efficient than transmittance. The optical arrays transmit the highest wavelength to the first PMT and reflect the lower wavelength to the next PMT through a series of longpass dichroic mirrors. More colors can be detected with minimum light loss.

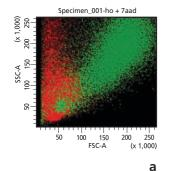
The octagon and trigons have single-position insertion sockets for both inner reflectance mirrors and outer discrimination filters. Detecting more colors does not mean time-consuming adjustments; the BD LSR II flow cytometer allows filter and mirror changes to be made to the optical array without diminishing maximum signal.

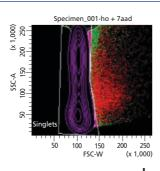


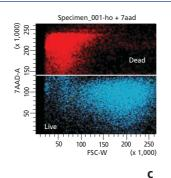
The Power of Digital

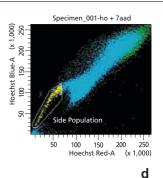
Signal processing is powered by the digital acquisition system. Digital acquisition allows measurement of total fluorescence, thus providing more information per cell. The digital electronics continuously digitizes signals 10 million times per second into 16,384 discrete levels. The area measurement is the sum of all data points measured for each pulse, thereby making a direct measurement of total immunofluorescence possible over a 4.2-decade range. Logarithmic amplifiers and analog peak-and-hold circuits are no longer required. By eliminating the log amps and dead time, and using a digital virtual zero baseline restore algorithm, more accurate fluorescent measurements are possible. Linearity, compensation, and fluorescent quantitation are improved.

Rare event analysis is more efficient when events are acquired at a faster rate. Faster digital processing allows the BD LSR II flow cytometer to acquire and process events at a rate of greater than 20,000 events per second with minimal electronic aborts.



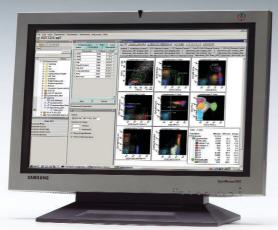






b

www.bdbiosciences.com



High-Performance BD FACSDiva Software

BD FACSDivaTM software drives experiment design, instrument control, and data analysis on the BD LSR II system. The powerful PC-based BD FACSDiva software improves workflow with features such as reusable acquisition templates, an auto-spillover matrix for automated compensation, offline compensation, and Biexponential data display¹, which allows better visualization of digital data. Data, instrument settings, experiment plots, compensation matrices, and statistics are stored in a database for quick reanalysis or for re-use in future experiments.

Instrument	Laser	Exitation Laser Line (nm)	Fluorescence Channel	Fluorochromes from BD Biosciences				
BD LSR II Flow Cytometer (typical setup)	Blue	488	Green	FITC	Alexa Fluor® 488	EGFP		
			Yellow	PE	EYFP		'	
			Red	PerCP	PerCP-Cy5.5	PE-Cy5*	PE-Texas Red®	ds Red
			Infra Red	PE-Cy7				
	Red	633	Red	APC*	Alexa Fluor® 647			
			Infra Red	APC-Cy7				
	UV	355	Violet	Alexa Fluor® 350				
		405	Blue	Alexa Fluor® 405	Pacific Blue®			
	Violet		Violet	ECFP				

^{*} APC and PE-Cy5 may be used together on instruments with cross-beam compensation.



Options to increase productivity

Different options² can tailor the BD LSR II flow cytometer to your laboratory's specific needs. The BD LSR II flow cytometer is able to sample from a 96- or 384-microtiter tray with the BD™ High Throughput Sampler (HTS). Based on sampling speed or strict sample carryover tolerances, the HTS offers adjustable parameters through a software user interface. This then allows the BD LSR II flow cytometer to be used as a high-content, high-speed screening instrument. Additional PMTs and electronics can also be added, for detection of up to 14 colors.

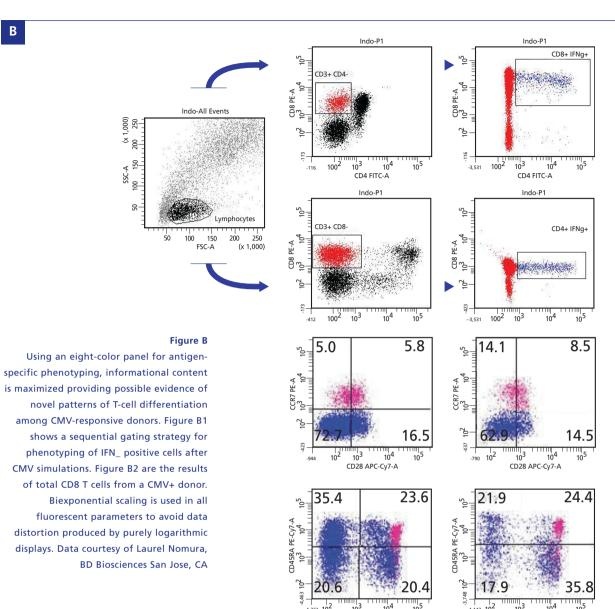
How to Get the Most out of the **BD LSR II Flow Cytometer**

BD Customer Education provides comprehensive training on BD instruments and software. Small classes offer personalized instruction on the proper use and maintenance of the BD LSR II flow cytometer, as well as how to best use BD FACSDiva software on the BD LSR II flow cytometer for maximum performance.

BD Worldwide. **Worldclass Service**

The BD LSR II flow cytometer is backed by BD worldwide phone and field service team. BD FACService™ support guarantees response time, and provides preventative maintenance programs and highly trained service and application specialists to answer any of your questions.

For more information on the BD LSR II Call your BD Biosciences Sales Representative.

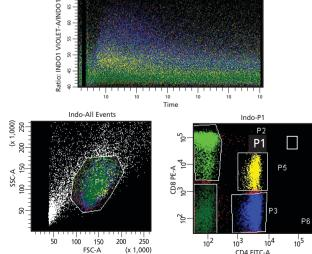


Indo-All Events

CD27 APC-A


Figure C

The plots show a calcium flux experiment with CD4 and CD8 surface marker staining of PBMCs. The cells were activated by the addition of purified CD3 and measured over time. Indo-1 AM was excited by the 355-nm Xcyte UV laser.



Indo-P1

CD27 APC-A



BD Biosciences

Clontech Discovery Labware **Immunocytometry Systems** Pharmingen



Asia Pacific BD Singapore Tel 65.6861.0633 Fax 65.6860.1590

Japan Nippon Becton Dickinson Toll free 0120.8555.90 Tel 81 24 593 5405 Clontech Company (Clontech Products) Tel 81.3.5324.9609 Fax 81.3.5324.9637

Canada BD Biosciences Toll free 888.259.0187 Tel 905 542 8028 Fax 905 542 9391 canada@bd.com

Europe Belgium Tel 32.53.720.211 Fax 32.53.720.450 contact bdb@europe.bd.com

United States BD Biosciences Clontech Fax 650.354.0775 Discovery Labware Fax 978.901.7493 Immunocytometry Systems Fax 408.954.2347 Pharmingen Fax 858.812.8888 Customer/Technical Service Toll free 877.232.8995 www.bdbiosciences.com

Argentina/Paraguay/Uruguay 54.11.4551.7100 x10

Fax 54.11.4551.7400

Australia/New Zealand

Australia Tel 61.2.8875.7000 Fax 61.2.8875.7200 bd_anz@bd.com New Zealand Tel 64.9.574.2468 Fax 64.9.574.2469 hd anz@hd.com

Austria

SCIENTIFIC SUPPORT Tel 43.1.706.36.60.44 Fax 43.1.706.36.60.45 BDBsupport GSA@europe.bd.com CUSTOMER SERVICE Tel 43.1.706.36.60.0 Fax 43 1 706 36 60 11

Belgium Tel 32.53.720.600

Fax 32.53.720.220 scientific_support_benelux@europe.bd.com CUSTOMED SERVICE

Tel 32.53.720.550 Fax 32.53.720.549 customer service bdbelgium@europe.bd.com

Tel 55.11.5185.9995 Fax 55.11.5185.9895

Central America/Caribbean Tel 506.290.7318 Fax 506.290.7331

Chile Tel 56.2 460.0380 x21 Fax 56.2 460.0306

China

Tel 8610.6418.1608 Fax 8610.6418.1610

Colombia

Tel 57.1.572.4060 x244 Fax 57.1.244.1363

Denmark

Tel 45.43.43.45.66 Fax 45.43.43.41.66 bdbsupport_dk@europe.bd.com

East Africa

Tel 254 2 341157 Fax 254.2.341161

Eastern Europe Tel 49.6221.305.161 Fax 49 6221 305 418 bdb.ema@europe.bd.com

Egypt Tel 202.268.0181 Fax 202.266.7562

Finland

Tel 358.9.88.70.7832 Fax 358.9.88.70.7817 bdbsupport fi@europe.bd.com

France

Tel 33.4.76.68.36.40 Fax 33.4.76.68.35.06 SCIENTIFIC SUPPORT Tel 33.4.76.68.34.25 Fax 33.4.76.68.55.71 Customer Service Tel 33.4.76.68.37.32

Fax 33.4.76.68.35.06

Germany

SCIENTIFIC SUPPORT
Tel 49.6221.305.525 Fax 49.6221.305.530 BDBsupport GSA@europe.bd.com CUSTOMER SERVICE Tel 49.6221.305.551 Fax 49.6221.303.609 customerservice.bdb.de@europe.bd.com

Greece Tel 30.210.940.77.41

Fax 30.210.940.77.40

Hong Kong Tel 852.2575.8668 Fax 852.2803.5320 Hungary

Tel 36 1 345 7090 Fax 36.1.345.7093

India

Tel 91.124.638.3566.77/3219 Fax 91.124.638.3225

Indonesia

Tel 62.21.577.1920 Fax 62.21.577.1925

Italy Tel 39.02.48.240.1 Fax 39.02.48.20.33.36

Japan

Fujisawa Pharmaceutical Co., Ltd. (Reagents from Immunocytometry Systems & Pharmingen) Tel 81.6.6206.7890 Fax 81.6.6206.7934

Korea

Tel 822.3404.3700 Fax 822.557.4048

Malaysia

Tel 603.7725.5517 Fax 603.7725.4772

Mexico Tel 52.55.5999.8296 Fax 52.55.5999.8288

Middle East Tel 971.4.337.95.25 Fax 971.4.337.95.51

Netherlands

Tel 31.20.582.94.24 Fax 31.20.582.94.26 scientific_support_benelux@europe.bd.com CUSTOMER SERVICE Tel 31.20.582.94.20 Fax 31.20.582.94.21 customer_service_bdholland@europe.bd.com North Africa

Tel 33.4.76.68.35.03 Fax 33.4.76.68.35.44 bdbiosciences maghreb@europe.bd.com

Norway

Immunocytometry Systems & Pharmingen Laborel S/A Tel 47.23.05.19.30 Fax 47.22.63.07.51 Clontech Tel 47.22.95.59.59 Fax 47.22.95.59.40

Peru/Bolivia/Ecuador Tel 51.1.430.0323

Fax 51.1.430.1077 Philippines Tel 632.807.6073

Fax 632.850.1998

Poland Tel 48.22.651.53.00

Fax 48.22.651.79.24

Portugal Enzifarma Tel 351.21.422.01.00

Saudi Arabia Tel 966.1.26.00.805/806 Fax 966.1.26.00.804

South Africa

Tel 27.11.807.15 31 Fax 27.11.807.19 53

Spain

Immunocytometry Systems & Pharmingen SCIENTIFIC SUPPORT Tel 34.91.848.81.77 Fax 34.91.848.81.05 CUSTOMER SERVICE Tel 34.902.27.17.27 Fax 34.91.848.81.04

Clontech Tel 34.91.848.81.85 Fax 34.91.848.81.04 Sweden

Tel 46.8.775.51.10 Fax 46.8.775.51.11 bdbsupport_se@europe.bd.com

Switzerland

SCIENTIFIC SUPPORT Tel 41.61.485.22.91 Fax 41.61.485.22.92 BDBsupport GSA@europe.bd.com CUSTOMER SERVICE Tel 41.61.485.22.22 Fax 41.61.485.22.00

Taiwan

Tel 8862.2722.5660 Fax 8862.2725.1768

Thailand Tel 662.643.1374

Fax 662.643.1381

Turkey Tel 90.212.222.87.77

Fax 90.212.222.87.76

Tel 44.1865.78.16.88 Fax 44.1865.78.16.27 SCIENTIFIC SUPPORT Tel 44.1865.78.15.66

Venezuela

Tel 58.212.443.6411 x248 Fax 58.212.442.4477

West Africa

Sobidis Tel 225.20.33.40.32 Fax 225.20.33.40.28

¹ Available on a future release of BD FACSDiva software

For Research Use Only. Not for use in diagnostic or therapeutic procedures. Class 1 (I) Laser Product

PE and APC Patents: US 4,520,110; 4,859,582; 5,055,556; Europe 76,695; Canada 1,179,942 APC-Cy7 Patent: US 5,714,386 Cy Patents: US 5,268,486; 5,486,616; 5,569,587; 5,569,766; 5,627,027

BD, BD Logo and all other trademarks are the property of Becton, Dickinson and Company. @2003 BD Alexa Fluor is a registered trademark of Molecular Probes.